

Building a Better and Safer Austin Together

The Success Metric Document identifies key performance measures and target goals for the Development Services Department. These metrics gauge the performance of review times, wait times, employee investment, and technology to assess business processes and organizational efficiencies.

Key Success Metrics

August 2020





Zoning/Site Plan Consultation



NO DATA because no in-person services

Goal: 90% of customers seen within 25 minutes.


Environmental Review Consultation



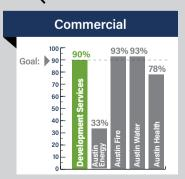
Goal: 90% of customers seen within 19 minutes.

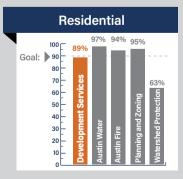
Time a customer waits for consultation with appropriate staff (excludes customers who entered the queue remotely)

Site and Subdivision Application Intake Meeting DATA irrelevant because no appointments Goal: 2 Days Approximate delay, in days, for appointment with intake staff



Plan Reviews Completed On-Time







Percent of plan reviews that are completed on time in DSD, as well as other departments involved in the review process Data only reflect those departments currently tracked in AMANDA.

Color Key: Met Goal **Did Not Meet Goal** Partner Departments

Data Source: AMANDA, AVAYA, QLESS