

Building a Better and Safer Austin Together

The Success Metric Document identifies key performance measures and target goals for the Development Services Department. These metrics gauge the performance of review times, wait times, employee investment, and technology to assess business processes and organizational efficiencies.

Key Success Metrics

October 2020



Zoning/Site Plan Consultation



NO DATA because no in-person services

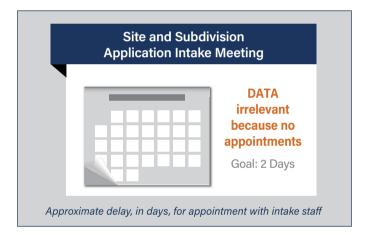
Goal: 90% of customers seen within 25 minutes.

Environmental Review Consultation NO DATA because no in-person

Goal: 90% of customers seen within 19 minutes.

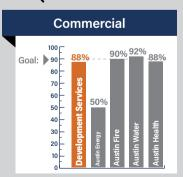
services

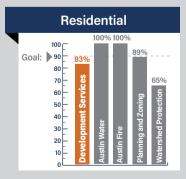
Time a customer waits for consultation with appropriate staff (excludes customers who entered the queue remotely)





Plan Reviews Completed On-Time







Percent of plan reviews that are completed on time in DSD, as well as other departments involved in the review process Data only reflect those departments currently tracked in AMANDA.

Color Key: Met Goal **Did Not Meet Goal** Partner Departments

Data Source: AMANDA, AVAYA, QLESS